Binghamton University

The Open Repository @ Binghamton (The ORB)

Research Days Posters 2023

Division of Research

2023

NYC Goes Right: Socioeconomic Drivers for Urban January 6th Participants

Rui Zheng Binghamton University--SUNY

Follow this and additional works at: https://orb.binghamton.edu/research_days_posters_2023

Recommended Citation

Zheng, Rui, "NYC Goes Right: Socioeconomic Drivers for Urban January 6th Participants" (2023). *Research Days Posters 2023*. 108.

https://orb.binghamton.edu/research_days_posters_2023/108

This Book is brought to you for free and open access by the Division of Research at The Open Repository @ Binghamton (The ORB). It has been accepted for inclusion in Research Days Posters 2023 by an authorized administrator of The Open Repository @ Binghamton (The ORB). For more information, please contact ORB@binghamton.edu.

NYC Goes Right: Socioeconomic Drivers for Urban January 6th Participants

BINGHAMTON
UNIVERSITY OF NEW YORK

Do local socioeconomic factors have an influence on the radicalization of far-right ideologies in urban areas of the U.S.?

By Rui Zheng

Background

- Over 25% of NY insurrectionists were from NYC
- Contrasts with commonly-held perception of U.S. far-right poor, white, rural
- In the past, most urban participants of far right political violence resided in poorer areas will the data collected from NYC insurrectionists stay consistent with past urban far right?

Why is this Shift Important?

- Insufficient amount of research on urban far-right participants
- Part of a larger issue address urban factors as well
- Anger, alienation, and disenfranchisement within an individual or group contribute to radicalization did changes during the Trump years serve as contributing factors?

Legal Framework

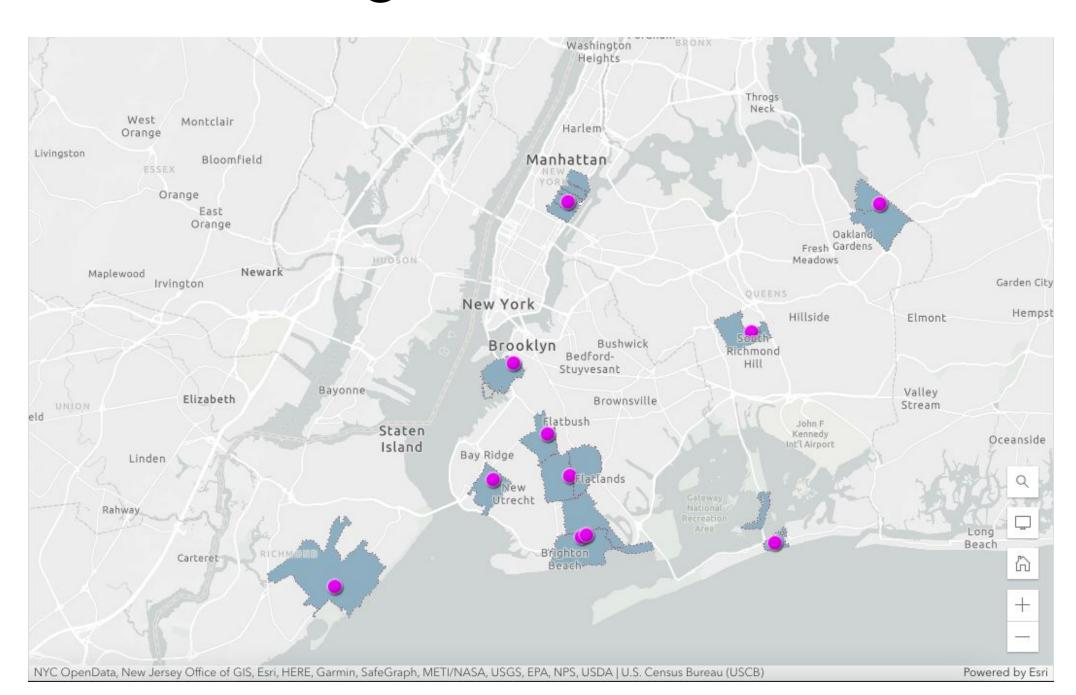
United Nations — International Covenant on Civil and Political Rights (ICCPR)

- Article 25: all citizens of a country have the right to vote and to fair, democratic elections

Rhetoric of a "stolen" election—
delegitimization of 2020 election by
Trump and his supporters
NYC insurrectionists violated civil
and political human rights

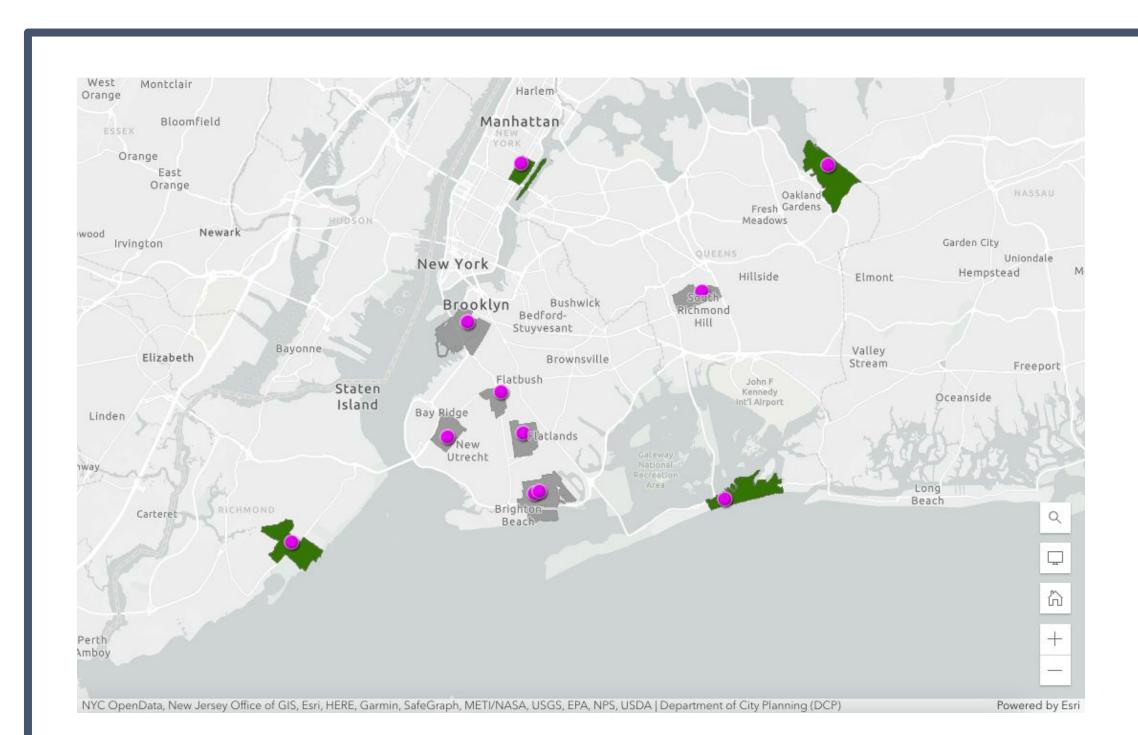
Methodology

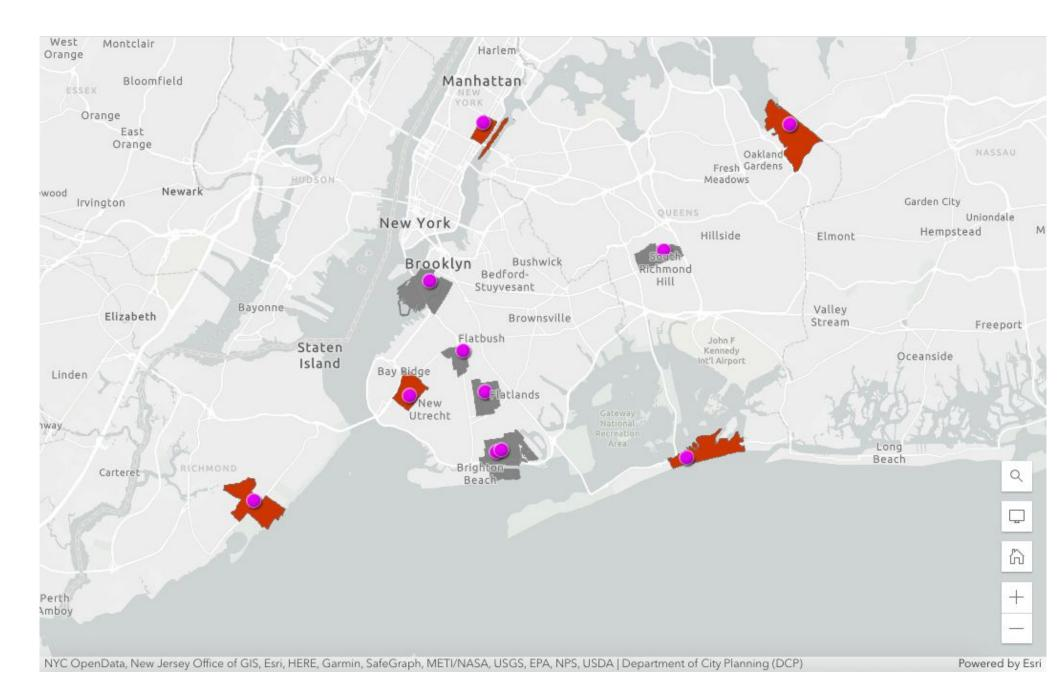
- 1) Department of Justice Arrest Sheets NYC insurrectionists
- 2) Internet Data Collection various sources, including local news sites and conandaily.com database, to find neighborhoods and zip codes
- 3) United States Census Bureau Tables data collected and compared 2016-2020
 - S1701 Poverty Status in the Past 12 Months
 - S2301 Employment Status
 - DP05 ACS Demographic and Housing Estimates

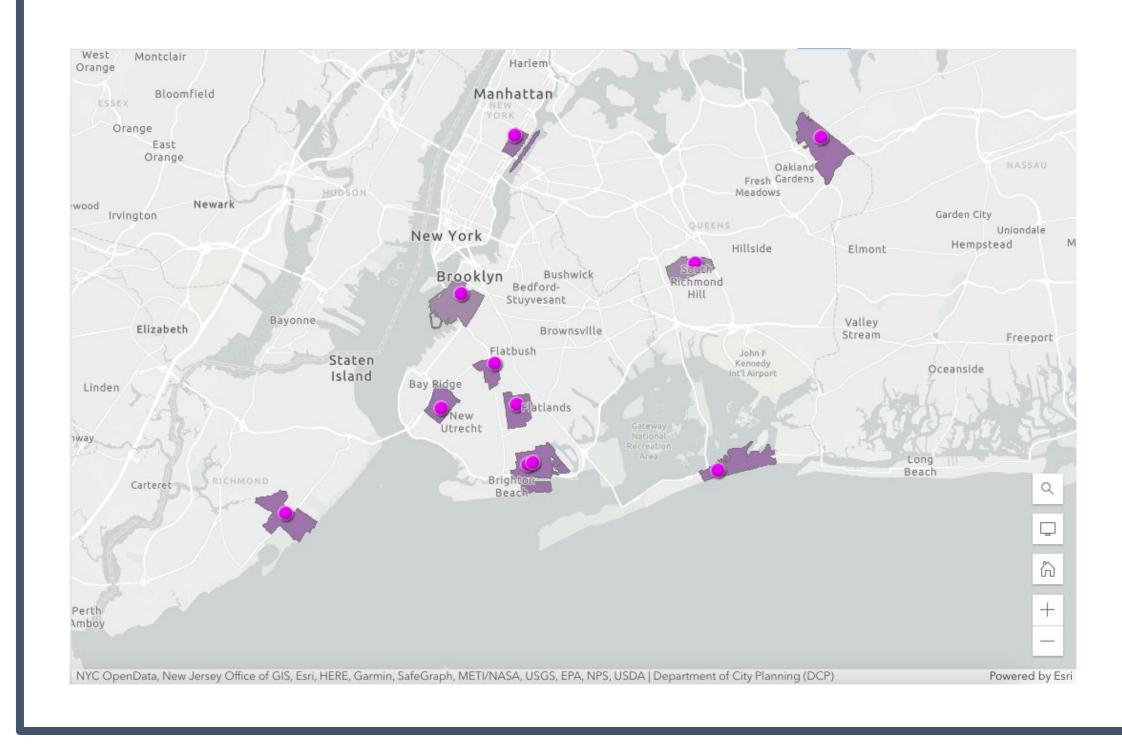


Limitations

- Small sample size only 11 out of 17 had neighborhood data
- Census data is collected in April COVID hadn't peaked yet in April 2020







Changes in Poverty Status

- 81.82% insurrectionists came from areas with poverty levels >10%
- 36.36% neighborhoods experienced increases in poverty 2019-2020
- All neighborhoods except one experienced **overall decrease** in poverty over the Trump years

Changes in Employment Status

- Unemployment rates of surveyed neighborhoods ranged 3-7%
- 45.45% neighborhoods experienced increases in unemployment
 2019-2020
- All neighborhoods except one also experienced **overall decrease** in unemployment over the Trump years

Changes in Demographics

- 81.82% insurrectionists came from white-dominated neighborhoods (>50% white)
- 81.82% neighborhoods experienced decrease in white population 2016-2020
- 27.27% neighborhoods experienced >5% decrease in white population over the Trump years

Future Study

- Analysis of voter patterns and participation in insurrectionists' neighborhoods
- Changes in political affiliations over Trump years

Works Cited & More

Scan QR Code here for works cited and detailed map:

